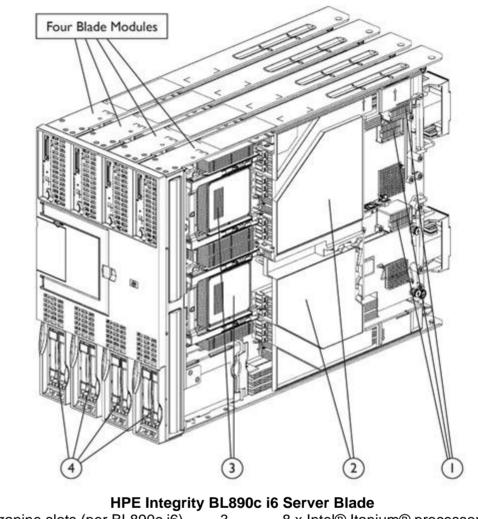
## Overview

## HPE Integrity BL890c i6 Server Blade



 1.
 12 x PCIe mezzanine slots (per BL890c i6)
 3.
 8 x Intel® Itanium® processor 9700 i6)

 2.
 96 x DDR3 DIMM slots (per BL890c i6)
 4.
 8 x SFF SAS HDDs, hot-swap bays

### What's New

- Intel® Itanium® processor 9700 series 8-core and 4-core processors
- Higher Frequency and Low Voltage PC3L-12800 Registered CAS 11 Memory DIMMs
- Supports the HP-UX 11iv3 2018 OEUR which has significant enhancements in data management (Verita Virtualization (un-capped vPars warning), high availability (Serviceguard SMS certified with Oracle RAC 1 Source (CIFS, BIND, Apache, PHP updates), Security (deactivate online CPU migration in SRP containe (HP-UX in private cloud environments through HPE Helion OpenStack)
- Support for newer networking and storage solutions, such as the HPE 10GbE Pass-Thru Module II, 3PAF MSA 2052, 12Gb/s SAS and Pure Storage FlashArray//M<sup>™</sup>
- Supports the latest HPE Storage arrays XP7 and 3PAR 8000/2000 All Flash Storage to significantly boc TCO
- HPE nPartitions (nPars) for BL8x0c i6 servers, for optimal allocation of resources to manage total cost of mission critical resiliency
- VSI OpenVMS V8.4-2L1 supports BL890c i6 servers. It includes a new release of OpenSSL and Secure OpenVMS based on Apache HTTP Server Version 2.4-12

### Overview

#### At A Glance

This document covers the HPE Integrity BL890c i6 server blade only. For more information on HPE BladeSystem HPE BladeSystem c-Class Interconnect and Mezzanine Components, please see the following QuickSpecs:

- HPE BladeSystem c3000 Enclosure QuickSpecs: https://h20195.www2.hpe.com/v2/GetDocument.aspx?docname=c04123379
  - HPE BladeSystem c7000 Enclosure QuickSpecs: https://h20195.www2.hpe.com/v2/GetDocument.aspx?docname=c04229580
  - HPE BladeSystem c-Class Interconnect and Mezzanine Components
  - HPE Virtual Connect
     <u>https://www.hpe.com/us/en/integrated-systems/virtual-connect.html</u>
  - HPE Server Interconnects
     <u>https://www.hpe.com/us/en/product-catalog/servers/server-interconnects.hits-12.html</u>

     HPE Server Adapters
    - https://www.hpe.com/us/en/product-catalog/servers/server-adapters.hits-12.html

The HPE Integrity BL890c i6 delivers the performance, reliability, and availability on HPE's 64-bit operating system ultimate in scalability and flexibility in deployment. To further enrich your cost-efficient, consolidated Integrity blade Server OE (VSE-OE) can help with solution components such as HP-UX Virtual Partitions (vPars) v6.4, HPE Integ (Integrity VM), HPE Capacity Advisor, HPE Global Workload Manager, and automation through Hewlett Packard E Orchestration. Additionally, High Availability OE (HA-OE) provides high availability via the HPE Serviceguard cluste Data Center OE (DC-OE) brings the best of the virtualization capabilities along with high availability together in on

HPE Integrity BL890c i6 server blade includes:

- Processor:
  - Up to eight Intel® Itanium® 9700 Series processors
- Memory:
  - Up to 1.5 TB of memory. Supporting (96) DDR3 registered memory modules (R-DIMMs)
- Storage Controller:
  - -Four (4) Embedded HPE Smart Array p410i SAS Controllers
  - -RAID 1 and RAID 0, and HBA mode configuration options
  - -Four (4) Embedded SAS read only 512MB cache, one per embedded HPE Smart Array p410i SAS cc

#### • Internal Drive Support:

- -Supports up to (8) eight small form factor (SFF) SAS hot plug hard drives
- Network Controller:
  - Sixteen (16) integrated HPE NC553i 10Gb FlexFabric adapter ports supporting 10Gb/1Gb autosensin Flex-10, and TCP/IP offload engine

**NOTE:** FlexFabric capability requires OS drivers and the use of an HPE Virtual Connect FlexFabric at: <u>http://www.hpe.com/info/virtualconnect</u>

NOTE: BL8x0c i6 server blades require Virtual Connect 3.70 or later when used in Virtual Connect

#### • Mezzanine Support:

- -Twelve (12) additional I/O expansion slots via mezzanine cards.
- -Supports up to (12) mezzanine cards
  - HPE NC553m Dual Port 10Gb FlexFabric Adapter
     NOTE: A maximum of 8 HPE BLc NC553m Dual Port 10Gb Adapters are supported with BL890c
  - HPE Emulex LPe1205 8Gb FC BL-c HBA (2-port 8Gb Emulex FC HBA)
  - HPE QMH 2562 8Gb FC BL-c HBA (2-port 8Gb QLogic FC HBA)
  - HPE Smart Array P711m/1G FBWC 6G SAS Controller

### Overview

HPE Smart Array P700m/512 Controller

### • USB Support:

- -Four (4) Internal USB ports on the BL890c i6
- -Two (2) External USB ports on the BL890c i6 via SUV cable

## Management:

- -HPE Integrity Server Blades Management Software
  - Integrity Integrated Lights-Out 3 (iLO 3) management processor
  - HPE Insight Control
  - HPE System Management Homepage
  - HP-UX 11i Management Software for Integrity Blades, http://www.hpe.com/servers/integritybla
    - HPE Ignite-UX
    - HP-UX Software Assistant (SWA)
    - HPE Dynamic Root Disk (DRD)
- -HPE BladeSystem Infrastructure Management Software:
  - HPE BladeSystem c-Class Onboard Administrator
  - HPE BladeSystem c-Class Virtual Connect
- -Enterprise Management Software
  - Data Protector Software
  - GlancePlus Pak
  - Performance Manager and Agent
- -HPE nPartitions (nPars) for BL8x0c i6 servers:
  - Provide improved scalability, availability, and fault isolation, and a rich set of virtualization options nPartions are seamlessly integrated into the converged infrastructure environment, including Virtu Insight management tools, such as HPE SIM. System administrators will find nPartitions configura and easy to use
  - Provide electrically isolated hard partitions at the hardware level
    - Support for up to four (4) nPartitions per BL890c i6
    - Reconfigure partitions simply and quickly via iLO GUI
      - -Scale up to one (1) 8-socket nPartition or
        - -Scale out to two (2) 4-socket nPartitions
        - -Scale out to four (4) 2-socket nPartitions
        - -Reboot required when re-configuring
      - -Fault isolation cannot be serviced independently
  - Each nPartition is managed just like a similarly sized server
    - Two (2) socket nPartitions are managed like a BL860c i6
    - Four (4) socket nPartitions are managed like a BL870c i6
    - Eight (8) socket nPartitions are managed like a BL890c i6
    - The Onboard Administrator provides access to each nPartion
    - Other management tools, like HPE SIM, Virtual Connect, and HPE SUM display data for eac an individual server
  - Each nPartition in a BL890c i6 can be further partitioned through software virtualization tools:
    - HP-UX Virtual Partitions (vPars)
      - Integrity Virtual Machines (Integrity VM)
        - Up to 256 HPE Virtual Machines per nPartition
      - HP-UX Containers

## Virtualization with HPE Matrix OE for HPE Integrity servers, <u>http://www.hpe.com/info/matrixoe</u>

- Advanced Infrastructure Management

- HPE Capacity Advisor (which includes HPE Virtualization Manager)
- HPE Virtualization Manager
- HPE Global Workload Manager and HP-UX Workload Manager
- HPE Matrix OE infrastructure orchestration
- HPE Systems Insight Manager

### Overview

- Virtualization Continuum
  - HP-UX Virtual Partitions (vPars) v6.1
  - HPE Integrity Virtual Machines (with HP-UX Guest OS's)
  - HPE Process Resource Manager/pSets
  - HP-UX Containers
- -Continuous availability
  - HPE Serviceguard for HP-UX 11i
  - HPE Serviceguard Extensions for SAP
  - HPE Serviceguard Extensions for Oracle
  - HPE Continentalclusters

### • Form Factor:

- HPE Integrity BL890c i6 server blade is a full-height, quadruple wide (occupies 4 slots) BladeSystem The BL890c i6 server blade plugs into the BladeSystem enclosure. In the c7000 enclosure, 2 serve per 10U enclosure. 4 enclosures can be configured to a standard 42U rack; 8 BL890c i6 server bla in a fully populated rack. In the c3000 enclosure, 1 BL890c i6 server blade is supported per 6U enc

### • Enclosures:

- -Hewlett Packard Enterprise offers two different c-Class server blade enclosures to meet your individu
  - The HPE BladeSystem c7000 rack enclosure is 10U high and holds up to 2 HPE Integrity BL890c vertically. Four (4) enclosures can be configured to a standard 42U rack
  - The HPE BladeSystem c3000 rack enclosure is 6U high and holds 1 HPE Integrity BL890c i6 server Up to 7 enclosures can be configured to a standard 42U rack
    - The HPE BladeSystem c3000 Enclosure targets three separate market segments:
      - Remote sites needing between 2 and 8 server blades
      - Mid-sized companies with between 3 and 100 servers in their company
      - Enterprise accounts with special datacenter requirement, such as DC power, or very limitec capacity.
- Server blades, storage blades, and interconnect modules are all designed to fit into the c7000 and c3 additional enclosure information, please see: <u>https://www.hpe.com/in/en/product-catalog/serve</u> enclosures.hits-12.html

### • Warranty:

 Protected by HPE Services and a worldwide network of Hewlett Packard Enterprise Authorized Chan year parts, 3 Year Labor and 3 Year on-site limited global warranty. Certain restrictions and exclusi

### Models

HPE BL890c i6 Base Models

HPE Integrity	Processor(s)	Eight (8) processor sockets, processor modul
	Supports up to eight (8) processors	
Unit for c7000	Cache Memory	Included with processor
Enclosure	All processor models	Nin et a site (OC) DIMMA es elected memory DIMMA
AM380A	Memory	Ninety six (96) DIMM sockets; memory DIMMs
HPE Integrity BL890c i6 Base Unit for c3000 Enclosure AM381A	Network Adapter	Sixteen (16) integrated HPE NC553i 10Gb Fle supporting 10Gb/1Gb autosensing Ethernet, F TCP/IP offload engine <b>NOTE:</b> FlexFabric capability requires OS drive Virtual Connect FlexFabric module. Learn mor <u>http://www.hpe.com/info/virtualconnect</u> <b>NOTE:</b> BL8x0c i6 server blades require Virtua
		when used in Virtual Connect configurations
		One (1) additional 10/100 NIC dedicated to Inte

#### Overview

**Storage Controller** 

Hard Drives IO expansion

Optical Drive Integrity iLO 3 Form Factor Four (4) Embedded HPE Smart Array p410i S Four (4) Embedded SAS read only 512MB cac Array p410i SAS Controller Eight SFF SAS drive bays; hard disk drives ar

Twelve (12) PCIe Mezzanine card slots (PCIe mezzanine cards are configured to order None internal to blade server

Integrity iLO 3 and Integrity iLO 3 Advanced Pa Supports 1 BL890c i6 in HPE BladeSystem c Supports up to 2 BL890c i6 in HPE BladeSyst

#### Standard Features Processor **Octo-Core Processors** One of the Intel® Itanium® 9760 2.66GHz/8-core/32MB/170W Processor following Intel® Itanium® 9740 2.13GHz/8-core/24MB/170W Processor depending on Quad-Core Processor Model Intel® Itanium® 9750 2.53GHz/4-core/32MB/170W Processor Intel® Itanium® 9720 1.73GHz/4-core/20MB/130W Processor **Upgradeability** Upgradeable to eight (8) processors **NOTE:** The HPE Integrity BL890c i6 supports 4, 5, 6, 7, or 8 processor configurations. Processors must be identical. Cache Level 1 (L1) on core 32KB cache; 16KB Instruction/16KB Data Level 2 (L2) on core cache; 512KB Instruction/256KB Data Memory One of the following Up to 32MB shared Last Level Cache (LLC) per processor, see processor specifics above depending on Total 54MB on-die cache Model All Processors Single bit cache error correction 50 bit physical addressing support 64 bit virtual addressing Integrated memory controllers and Scalable Memory Interconnect (SMI) Intel Instruction Replay Technology Enhanced instructions-level parallelism Enhanced Intel Hyper Threading, with Dual-Domain Multi-Threading support Intel Cache Safe Technology Residual error protection for floating point operations Thermal logic technologies Dynamic CKE, for additional power savings with memory DIMMs Chipset Intel Boxboro Memory Type DDR3 registered memory modules (R-DIMMs) 32 GB (4 x 8 GB DIMMs) Minimum Maximum 1.5 TB (96 x 16 GB DIMMs) NOTE: Memory kits consist of two (2) DIMMs. **NOTE:** Double Chip Spare is enabled in a pairs DIMMs. **NOTE:** Memory must be loaded in guads (two memory kits, 4 DIMMs) NOTE: Each hard partition (nPar) requires at least one (1) quad of memory DIMMs Network Sixteen (16) Integrated HPE NC553i 10Gb FlexFabric adapter ports supporting 10Gb/1Gb autosensing Ethernet, FCoE, Flex-10 and TCP/IP offload engine Adapter

Standard Featu	ires		
	FlexFabric module NOTE: BL8x0c i6 s Connect configurat One (1) additional NOTE: Up to thirty	. Learn more at: <u>ht</u> server blades requi tions 10/100 NIC dedicat -two additional Gig r, or sixteen additio	OS drivers and the use of an HPE Virtual Connect tp://www.hpe.com/info/virtualconnect re Virtual Connect 3.70 or later when used in Virtual ed to Integrity iLO 3 Management abit Ethernet ports via the NC364m Quad-port nal 10 Gigabit Ethernet ports via the NC532m dual-
Expansion Slots	Twelve Mezzanine	slots, eight (8) Typ	e II and four (4) Type I, PCIe x8 Gen2
Integrated Manageability	Integrity Integrated Lights-Out 3 (iLO 3) Factory installed Integrity iLO 3 Advanced Pack License HPE BladeSystem c-Class Onboard Administrator HPE BladeSystem c-Class Virtual Connect		
Storage Controller	Four (4) HPE Smart Array p410i 3Gb SAS Controller	Supports RAID 1, Four (4) Embedde	(one to each HDD) RAID 0, and HBA mode options ed SAS read only 512MB cache, one per HPE Smart edded SAS Controller
Maximum Internal Storage	Hot Plug SAS	9.6TB SAS	8 x 1.2TB SAS
Graphics	Integrated ATI RN5 Resolution Color Depths		64k, 256, 16
FlexFabric Support	Network Adapters Dual (2) ports via H Adapter NOTE: BL8x0c i6 s NOTE: Each port s NOTE: Please see and for HP-UX sup • HPE NC553n	integrated on syste IPE BLc NC553m I server blades requi supports 10GbE Et the QuickSpecs fo port. n:	dded HPE NC553i 10Gb 2-port FlexFabric Converged m board. Dual Port FlexFabric 10Gb Converged Network re Virtual Connect 3.70 or later hernet or 8Gb FCoE traffic. or Technical Specifications and additional information

## **Standard Features**

InfiniBand Support	Optional InfiniBand HCAs are supported by the HPE Integrity BL860c i6 Server Blade. The mezzanine circuit board connects directly to the server blade system board.	
	HPE 4X QDR InfiniBand ConnectX-2 Dual Port Mezzanine HCA for c-Class BladeSystem (PN 592519-B21)	
	<ul> <li>Features:</li> <li>Negotiates to DDR/QDR speeds</li> <li>Dual ports for redundant path connections</li> <li>Support for HP-UX 11i v3</li> <li>Supported with HPE 4X QDR InfiniBand Switch Module for c-Class BladeSystem (PN 489184-B21).</li> </ul>	
Fibre Channel Support	Optional Fibre Channel HBAs are supported by the HPE Integrity BL890c i6. The mezzanine circuit board connects directly to the server blade system board.	
	<ul> <li>8Gb Fibre Channel Host Bus Adapters:</li> <li>QLogic QMH2562 8Gb Fibre Channel Host Bus Adapter for c-Class BladeSystem (PN B9F53A)</li> <li>Emulex LPe1205 8Gb Fibre Channel Host Bus Adapter for c-Class BladeSystem (PN B9F54A)</li> <li>8Gb Fibre Channel HBAs feature:</li> <li>8/4/2Gb/s auto negotiating speeds</li> <li>Dual ports for redundant path connections</li> <li>Optimized for HPE Storage and supported by third party SAN vendors</li> <li>Support for HP-UX 11i v3, Microsoft® Windows for Integrity (6.2)</li> </ul>	
Compatible SAN	HPE Integrity BL890c i6 server blades are optimized for HPE Storage MSA, 3PAR, and XP7 products.	
Smart Array Controller Support	<ul> <li>Optional Smart Array Controller is supported by BL890c i6. The mezzanine circuit board connects directly to the server blade system board, and provides connection to off-blade SAS storage via a SAS interconnect switch module in the HPE BladeSystem enclosure.</li> <li>HPE Smart Array P711m/1G FBWC 4-ports Ext PCIe x8 6G SAS Controller (PN B9F56A)</li> <li>Provides support for HPE Zoned Storage for BladeSystem</li> <li>Zoned Storage solution requires compatible HPE Storage 600 Modular Disk System and HPE Storage 3Gb SAS BL Switch</li> <li>Supports RAID 6 with Advanced Data Guarding (ADG)</li> <li>Provides support for HPE P2000 G3 MSA</li> <li>Support for HPE P2000 G3 MSA requires HPE Storage 6Gb SAS BL Switch</li> <li>NOTE: For additional details please see:</li> <li>https://www.hpe.com/h20195/v2/GetHTML.aspx?docname=c04111558</li> </ul>	
HP Monster 700 A-A 7ft USB	External USB DVD drive with 6 ft USB extension cable is supported with c7000 enclosures. The solution includes the following components: • External USB DVD drive with 9-inch USB cable	

## Standard Features

Extension Cable

- Power adaptor, power cable and USB Y-connector
  - 6-foot USB extension cable

**NOTE:** The USB Y-connector goes between the extension cable (SH046AA) and the 9-inch USB cable fixed with DVD drive. **NOTE:** The Y-connector should NOT be placed between the server blade and the 6-foot

**NOTE:** The Y-connector should NOT be placed between the server blade and the 6-foot Extension cable.

IntegrityHP-UX 11iServer BladesManagementManagementSoftware for HPESoftware andIntegrity BL890c i6HPE IntegrityServer Blade andHPE IntegrityHPE BladeSystemSoftware Plug-Integrity

#### • Getting Started

- -HPE Systems Insight Manager
- -HPE Insight Control for HP-UX 11i
- -HP-UX 11i System Management
- HPE BladeSystem Integrated Manager in HPE System Insight Manager
- -HPE Onboard Administrator
- HPE BladeSystem c-Class Onboard Administrator Firmware
- -HPE BladeSystem c-Class Virtual Connect Firmware
- HPE Insight Control for HP-UX 11i v3 (included in BASE OE)
- Deploy
  - -HPE Ignite-UX
  - -Software Distributor-UX
  - -Software Package Builder
  - Dynamic Root Disk (DRD)
- Monitor
  - -HPE Systems Insight Manager
  - -HPE System Management Homepage
  - -Glance Plus Pak
  - -Performance Manager and Agent
  - -HPE Serviceguard Manager
- Control
  - HPE Integrity Integrated Lights-Out (iLO) 3 (standard with BL890c i6 servers)
  - Integrity iLO Advanced 3 Pack License (included with BL890c i6 servers)
- Protect
  - -HP-UX Bastille
  - -HPE Containers
  - Data Protector Software
  - Software Assistant (SWA)
- Optimize
  - HPE Capacity Advisory
  - HPE Global Workload Manager
  - Process Resource Manager
  - -HPE Insight Power Manager
  - -HP-UX 11i v3 power management
- Provision

-HPE Matrix OE - Matrix OE infrastructure orchestration

**Standard Features** 

- Integrate
  - HPE Business Technology Optimization
  - -IT Management Software
  - HPE Matrix OE Matrix OE for HPE Integrity server blades

#### • Learn More

-For additional information on HPE Integrity server blade

management software please visit: http://h20566.www2.hpe.com/hpsc/doc/public/display? sp4ts.

oid=5330442&docLocale=en\_US&docId=emr\_nac04014125

Glossary of Integrity Server Blades Management Software Product Description	HPE BladeSystem Integrated Manager in HPE Systems Insight Manager	The HPE BladeSystem Integrated Manager is a component in HPE Systems Insight Manager (SIM) that provides streamlined management for the entire HPE BladeSystem product family. The HPE BladeSystem Integrated Manager enables users to quickly navigate their HPE blade environments including blade servers, enclosure infrastructures, racks, and integrated switches, via automatically generated blade rack picture views and hierarchical trees. Users are able to conveniently configure, deploy, and manage individual or groups of blade systems. Additionally, users are able to quickly set up logical collections of blade systems for convenient management and control.
	HPE Blades Visualization	Used by System Administrators to identify, associate and group blades into collections, using tables, trees, and picture views, and it can also be used to monitor performance and launch Integrity Essentials. <b>NOTE:</b> For more information about Manageability solutions for Integrity Servers go to: <u>https://www.hpe.com/us/en/software/servers-insight-</u> <u>control.html</u> .
	HPE GlancePlus Pak	HPE GlancePlus Pak provides you with a single product for managing a system's availability and performance. It is an integrated product that includes HPE GlancePlus. As an integrated product, the GlancePlus Pak includes the real-time diagnostic capabilities of GlancePlus and the historical data collection capabilities of the Performance Agent. The performance agent is used with other availability and performance management products, thus providing an integrated real-time and historical performance management solution.
	HPE Ignite-UX for HP-UX Deployments	HPE Ignite-UX is a free toolset that enables a network install of HP-UX onto multiple PA-RISC and/or Integrity servers on a network. It can also be used to create custom install configurations, or golden images, recover systems remotely, create custom recovery media including tape, CD and DVD, and manage and monitor multiple client installation sessions.
	HPE Capacity Advisor	The capacity planning component of HPE Matrix OE - , HPE Capacity Advisor offers the industry's first lightweight, integrated tool for ongoing capacity planning by simulating the placement of application workloads to help IT administrators improve server utilization. It captures real-world server utilization data to pre-test different scenarios before making changes to critical applications. HPE Virtualization Manager, which is included with Capacity Advisor and Global Workload Manager, provides a central point of control that allows you to manage all the resources in

Standard Features			
	your virtualized environment and a powerful way to connect IT resources to real business needs.		
HPE Integrity Integrated Lights-Out (iLO) 3 (factory integrated with BL890c i2)	HPE Integrity Integrated Lights-Out (iLO) management processors make it simpler, faster, and less costly to remotely manage your Integrity servers. HPE iLO functions without additional software and can be accessed from any location via a web browser. HPE Integrity systems with iLO 3 ships with a built in Advanced Pack License so your Integrity blade is instantly ready to use iLO Virtual Media and iLO power measurement. Integrity iLO Advanced features enabled in this release: Virtual Media, LDAP directory services, nPartitions management, iLO power measurement, and integration with Insight Power Manager. No additional iLO licensing is needed. NOTE: Please see https://www.hpe.com/h20195/v2/getpdf.aspx/c04154454.pdf for more information		
HPE Onboard Administrator	<ul> <li>The Onboard Administrator for the HPE BladeSystem enclosure is the brains of the c-Class infrastructure. Together with the enclosure's HPE Insight Display, the Onboard Administrator has been designed for both local and remote administration of HPE BladeSystem c-Class. This module and its firmware provides:</li> <li>Wizards for simple, fast setup and configuration</li> <li>Highly available and secure access to the HPE BladeSystem infrastructure</li> <li>Security roles for server, network, and storage administrators</li> <li>Automated power and cooling of the HPE BladeSystem infrastructure</li> <li>Agent-less device health and status</li> <li>Thermal Logic power and cooling information and control</li> </ul> NOTE: Please see: <u>https://www.hpe.com/us/en/product-catalog/servers/</u>		
	bladesystem-enclosures/pip.hpe-onboard-		
HPE Serviceguard Manager	administrator.3188465.html for more information. HPE Serviceguard Manager (included with the Serviceguard product) is a graphical user interface (GUI) that provides configuration, administration, and monitoring capabilities for Serviceguard, Serviceguard Extension for Oracle RAC, Metrocluster, and Continentalclusters. Using Serviceguard Manager, operators see color- coded icons that provide a big-picture view of multiple clusters. From this big-picture view, operators can drill down and proactively manage clusters, systems (nodes), and packages that run applications.		
HPE Systems Insight Manager	HPE Systems Insight Manager (HPE SIM) provides a unified, secure and extensible environment to centrally manage servers, storage and other infrastructure devices across multiple operating system platforms.		
HPE System Management Homepage	HPE System Management Homepage is a web-based interface that consolidates and simplifies the management of individual ProLiant servers running Microsoft Windows or Linux operating systems, or HPE 9000 and HPE Integrity servers running <u>HP-UX 11i</u> . By aggregating data from HPE Insight Management Agents and other management tools, the System Management Homepage provides a secure and intuitive interface to review in-depth hardware configuration and status data, performance metrics, system thresholds and software version control information. The System Management Homepage can also be used to access the HPE Lights-Out Management processor on ProLiant and		

HPE Matrix OE for HPE Integrity servers	Integrity servers. HPE Matrix OE is advanced lifecycle management software for HPE Integrity servers which enables you to instantly adjust to dynamic business demands - with the new addition of infrastructure orchestration, not only can you easily plan, configure, and automate your physical and virtual resources in the same way, but now you can also provision and modify a complex infrastructure in minutes.
HP-UX Software Assistant (SWA)	HP-UX Software Assistant (SWA) is a command-line based tool that consolidates and simplifies patch management and security bulletin management on HP-UX systems. The SWA tool is new for HP-UX releases as of January 2007, includes Security Patch Check (SPC), and is the HPE-recommended utility to use to maintain currency with HPE- published security bulletins for HP-UX software.
HP-UX Workload Manager	HP-UX Workload Manager (HP-UX WLM) is a resource management tool that provides automatic processor resource allocation and application performance management based on your service-level objectives (SLOs) and business priorities. WLM is most effective managing applications that are processor-bound. It automatically adapts system or partition CPU resources (cores) to the demands, SLOs, and priorities of the running applications. (A core is the actual data processing engine within a processor, where a single processor can have multiple cores, and a core can support multiple execution threads through Hyper-Threading, introduced with HP-UX 11i v3, as discussed below.) It adjusts the CPU allocation of a group of processes known as a workload, basing adjustment on the current needs and performance of the applications in that workload.
HPE Global Workload Manager	The workload management capability for HPE Integrity servers is provided by the HPE Global Workload Manager component of HPE Insight Dynamics - VSE. HPE Global Workload Manager (gWLM) is an intelligent policy engine that automatically allocates resources among multiple workloads to increase server utilization while meeting service levels for high-priority applications. Designed to work across multiple HP- UX 11i, OpenVMS and Linux environments, the workload management features are ideal for large, centralized IT environments that host applications for many departments.
HPE Matrix OE	HPE Matrix OE capabilities let you provision infrastructure in minutes to automatically activate physical and virtual servers, storage, and networking from pools of shared resources. Whether you need a single virtual machine or infrastructure for a complex three-tier application, Matrix OE finds available resources, streamlines the approval process, and automatically provisions and configures what's needed across infrastructure silos. Delivering infrastructure to the business becomes faster, more efficient, and more reliable.
Performance Manager and Agent	HPE Performance Manager, Agents, and Monitor combine to provide a powerful and flexible distributed management solution. This solution is a single interface for centrally monitoring, analyzing, and forecasting resource utilization for distributed multi-vendor environments, enabling you to offer the best possible level of service in a cost-effective manner.
Process Resource Manager	HPE Process Resource Manager (HPE PRM) is a resource management tool used to control the amount of resources that processes use during peak system load. HPE PRM can manage allocation of the following resources:

• CPU: Ensures a minimum allocation of CPU; can also

Standard Featu	res	
	HPE Containers Software Distributor-UX	<ul> <li>simultaneously cap CPU resource usage for each group in the configuration. (Starting with HP-UX 11i v3, per-group capping is available.)</li> <li>Memory: Ensures a minimum allocation of private real memory; can also cap private memory usage. Allows you to allocate an exact amount of shared memory.</li> <li>Disk bandwidth: Ensures a minimum allocation of disk bandwidth</li> <li>One method that Matrix OE uses to improve server resource utilization is to consolidate multiple applications within a single operating system image. HP-UX Containers combine kernel level security and prove resource management to stack multiple applications within an operating system. HP-UX Containers and HP-UX Workload Manager can dedicate specific resources to specific applications within an operating system image, avoiding resource contention issues. Using HP-UX Containers11i v3 Security Containment, organizations can ensure that applications or the system. This ensures that multiple application instances run securely in a consolidate environment, providing the benefits of consolidation while preserving the security of a scale out environment. For software licensing purposes, the maximum number of CPUs in HP-UX Containers can be capped. This capability is part of the HP-UX Base Operating Environment (BOE).</li> <li>Software Distributor (SD) is the HP-UX administration tool set used to deliver and maintain HP-UX operating systems and layered software applications. SD is delivered as part of HP-UX; you do not need to download it separately.</li> </ul>
Insight Control for BladeSystem Management	lifecycles, including control, performan Integrity blades are when using the wiz • HPE Systems • Extensions fo • HPE BladeSy • Insight Power	BladeSystem delivers foundation management for HPE BladeSystem g hardware resource deployment, health monitoring, software version ce monitoring, and power management. e supported with the following ICE components, installed automatically zard-based integrated installer: s Insight Manager or SIM on Microsoft Windows CMS (to manage HP-UX) ystem Integrated Manager r Manager ing and Packaging Options please see the options section of this
	QuickSpecs.	ing and r ackaging Options please see the options section of this

**NOTE:** Insight Control Environment for BladeSystem is delivered with HPE BladeSystem c-Class enclosures with either 8 or16-server licenses, or 8 server evaluation licenses (30days). For additional information on HPE BladeSystem c-Class Infrastructure please visit: HPE BladeSystem c-Class Infrastructure QuickSpecs at:

https://www.hpe.com/h20195/v2/GetHTML.aspx?docname=c04284202 NOTE: For additional product and licensing information about Insight Control Environment, HPE Systems Insight Manager and Essentials software refer to:

https://www.hpe.com/us/en/software/servers-insight-control.html

**OS Support** HP-UX 11i v3 Data Center Operating Environment (DC-OE) HP-UX 11i v3 Virtual Server Environment (VSE-OE)

### **Standard Features**

HP-UX 11i v3 High Availability Environment (HA-OE) HP-UX 11i v3 Base Operating Environment (BOE) VSI OpenVMS V8.4-2L1

**NOTE:** For complete and up to date information on HP-UX 11i support, please visit the HP-UX 11i website at: http://www.hpe.com/info/hpux

Supported Software Options	HPE Matrix OE for HPE Integrity servers (which is included in HP-UX VSE-OE and DC-OE) includes the following capabilities: HP-UX Virtual Partitions (vPars) v6.4 HPE Integrity Virtual Machines (VM) HPE Capacity Advisor HPE Global Workload Manager HPE Integrity Online VM Migration HPE Virtualization Manager HPE Serviceguard for HP-UX 11i HPE Serviceguard Extensions for SAP HPE Serviceguard Extensions for Oracle HPE Insight Control power management GlancePlus Pak Performance Manager and Agent HA Monitors MirrorDisk/UX
Intelligent Manageability	HPE Integrity Integrated Lights-Out (iLO 3) Remote Management Virtual serial console (Multiple, mirrored sessions, with previous context and console log buffer)
	Virtual Media Virtual Power Button Control LDAP Directory Services iLO 3 power management integration with Insight Power Manager
	<ul> <li>Embedded system health and Integrity fault management Diagnostics and troubleshooting:</li> <li>virtual front panel</li> <li>log access to Integrity System Event Log</li> <li>Forward Progress Log Blade power consumption reading</li> <li>Dedicated LAN Connectivity</li> <li>Automatic IP Configuration via DHCP/DNS/WINS browser</li> <li>Command Line and scripted access Industry Standard RC4, 128-bit Secure Sockets Layer (SSL) and Secure Shell (SSH) Security</li> <li>Directory Services Integration (LDAP)</li> <li>Support for 19 user accounts with customizable access privileges</li> <li>NOTE: iLO 3 Advanced Pack license is included with every BL890c i6 server blade.</li> </ul>
Availability	Dual-Port Fibre Channel Mezzanine Card for redundant SAN connection Eight hot-plug SAS hard drive bays and four (4) integrated RAID (HPE p410i) controllers on every server blade

## **Standard Features**

Network adapter teaming (network fault tolerance, transmit load balancing, switch-assisted load balancing) supported on integrated LOMs and with add-in Mezzanine cards.

- ECC protected DDR3 memory
- Memory double chip spare to overcome two DRAM chip failures
- Dynamic Processor resilience and deallocation with HP-UX
- Journal file system with HP-UX\*
- Auto reboot
- HPE Serviceguard for HP-UX\*
- HPE Serviceguard Extension for RAC for HP-UX\*
- HPE Serviceguard Extension for SAP for HP-UX\*
- Serviceguard Manager for HP-UX Clusters\*
- HPE Event Monitoring Service
- HA Monitors for HP-UX
- HA Toolkits for HP-UX
- HPE Mirrordisk/UX\* (Included if purchase HP-UX 11i VSE, DC, or HA OEs)
- Extended Campus Cluster\*, HPE Metrocluster\*, and HPE Continentalclusters\* for HPE UX
- HPE System Insight Manager (SIM) for proactive fault management
- HPE Serviceguard Storage Management Suites for HP-UX\*

NOTE: \*Fee based software products

#### Security Hardware Security

- Administrator's password
- Integrity iLO 3 access control- 19 customizable local user accounts with assignable rights for power, console, configuration, etc.
- OA and Integrity iLO 3 Directory Services Integration (LDAP)
- Integrity iLO 3 access via SSL encryption or SSH
- Integrity iLO 3 access methods via web, SSH, etc. can be disabled
- SSL encryption on web console
- Trusted Platform Module (TPM) option for secure cryptographic key storage, integrates with HP-UX security features

#### **Platform security fundamentals**

For the past 34 years Hewlett Packard Enterprise has been building one of the most trustworthy and secure UNIX operating systems on the market. Designed for the optimal protection against both external and internal threats. HP-UX 11i offers industry-leading breadth and depth of UNIX security features. Focused on comprehensive security integration aimed at proactively mitigating risk, reducing compliance cost and accelerating time to implementation, HP-UX security solutions significantly lower IT costs. This set of fully integrated and complementary features is designed to provide layered security with in-depth protection of all your enterprise assets by protecting all these aspects of data, systems, data and identity security. HP-UX independently validates its comprehensive security portfolio through Common Criteria security evaluations.

#### Protecting systems:

One critical factor in enterprise security is system minimization and hardening. HP-UX 11i offers a set of security features designed to address known and unknown vulnerabilities by running only the services that are needed, thus minimizing a potential point of attack. The following security features have built-in mechanisms not only to minimize and harden the system, but also to detect and react to attack in real time:

- Bastille system hardening
- Host Intrusion Detection System
- Secure Resource Partitions

## **Standard Features**

- IPFilter firewall technology
- Software Assistant (security bulletin currency)
- Install-time Security
- Boot Authentication
- Standard Mode Security Extensions
- Shadow Passwords
- Strong Random Number Generator

#### Protecting data:

HP-UX 11i offers data protection in many forms: protecting data in transit, in use and at rest. By using security features designed to protect data in its three forms, HP-UX 11i customers can minimize possible breaches not only in terms of data loss, but in customer trust as well. Several security features offer data protection capabilities to HP-UX customers:

- Encrypted volume and file system
- Trusted Computing Services
- Security containment
- OpenSSL
- IPSec
- Secure Shell
- MD5sum

#### **Protecting Identity:**

In modern day global enterprise companies, managing identity is not an easy task, especially as identity management requirements grow to include employees, contractors, partners and suppliers across many countries with various privacy protection laws and regulation. HP-UX 11i dramatically simplifies this critical task by integrating various identity management technologies which offer ease of use and adherence to compliance regulation:

- Identity Management Integration
- Select Access for IdMI
- Role-based Access Control
- AAA Server
- HPE Directory Server for HP-UX
- LDAP-UX Client
- Kerberos Server
- Kerberos Client Services
- PAM Kerberos

**NOTE:** Hewlett Packard Enterprise also offers many additional security features available through open source software for HP-UX.

#### **Common Criteria certification**

Many enterprise and government customers require this vendor-independent security certification because it increases confidence in the product's security assurance, functionality, quality and effectiveness. Many governments, including the United States, require certification for government IT procurement.

Certification evaluations are only conducted by the evaluation agency after release of the product. HP-UX 11i v3 has been actively evaluated to the Common Criteria (CC) Security standards for many years. A history of our achievements include:

- February 2003: Certification of HP-UX 11i V1 achieves A CC to Evaluation Assurance Level 4
- May 2006: Certification of HP-UX 11i V2 to the current EAL4 Common Criteria
- May 2008: Certification of HP-UX 11iV3 achieved including hard partitions (nPars)
- December 2009: Certification of HP-UX 11iV3 to CCOPP profile including soft partitions (vPars)

## **Standard Features**

Common Criteria certifications continue to be an integral part of our HP-UX comprehensive security portfolio. HP-UX 11i v3 has successfully completed a new Commercial off the Shelf (COTS) Compartmentalized Operations Protection Profile (CCOPP) evaluation. This new CCOPP evaluation encompasses the extensive range of security solution for HP-UX 11i v3 including soft partitioning or Virtual partitions (vPars) as well as the previously certified hard partitions (nPars).

**HPE Simple Configurator** SCE is a guided self-service tool to help sales and non-technical people provide customers with initial configurations in 3 to 5 minutes. You may then send the configuration on for configuration help, or use in your existing ordering processes. If you require "custom" rack configuration or configuration for products not available in SCE, please contact HPE's Customer Business Center or an Authorized Partner for assistance. https://h22174.www2.hpe.com/SimplifiedConfig/Welcome

### Service and Support

#### HPE Technology Services for Integrity Servers

HPE Technology Services delivers confidence, reduces risk and helps customers realize agility and stability. Connect to HPE to help prevent problems and solve issues faster. Our support technology lets you to tap into the knowledge of millions of devices and thousands of experts to stay informed and in control, anywhere, any time.

#### Protect your business beyond warranty with HPE Pointnext operational services

HPE Pointnext operational services enable you to order the right service level, length of coverage and response time as you purchase your new server, giving you full entitlement for the term you select.

#### Recommended HPE Pointnext operational services for optimal satisfaction Integrity Servers: Optimized Care

HPE Proactive Care Advanced - 24x7 coverage, three year Care Pack Service

Achieve a higher return on your product investment with the personal attention from a locally assigned Account Support Manager who delivers recommendations designed to improve availability and performance. Leverage your system's ability to connect to HPE for automated problem detection and rapid critical event management to increase stability and reduce unplanned downtime. This recommendation provides 24x7 coverage with four-hour response for hardware and two-hour callback for supported software. Collaborative call management comes with Proactive Care Advanced or you may choose full support from HPE where we own all cases through to resolution. Hewlett Packard Enterprise is a leading provider of support services for most operating systems used on HPE BladeSystem with long, successful partnerships with vendors such as Microsoft, Red Hat, VMware, SUSE and others. Purchasing software support from HPE simplifies troubleshooting and shortens time to resolution with one call for hardware or software questions.

https://www.hpe.com/h20195/V2/GetDocument.aspx?docname=4AA5-3259ENW&cc=us&lc=en

#### **Basic Care**

#### HPE Proactive Care with 24x7 coverage, three year Care Pack Service

HPE Proactive Care helps prevent problems and stabilize IT by utilizing secure, real-time, predictive analytics and proactive consultations when your products are connected to HPE. This Care Pack Service combines three years' proactive reporting and advice with our 24x7 coverage and enhanced escalation management, four hour hardware response time and two hour call back for software questions on leading industry standard software running on your HPE ProLiant server.

### https://www.hpe.com/h20195/v2/GetPDF.aspx/4AA3-8855ENW.pdf

#### **Related Services**

#### HPE Datacenter Care service

HPE Datacenter Care helps you improve IT stability and security, increase the value of IT, and enable agility and innovation. It is a structured framework of repeatable, tested, and globally available services "building blocks." You can deploy, operate, and evolve your datacenter wherever you are on your IT journey. With HPE Datacenter Care, you benefit from a personalized relationship with HPE via a single point of accountability for HPE and others' products. For more information, visit http://www.hpe.com/services/datacentercare

#### HPE ProLiant Server Hardware Installation

Provides for the basic hardware installation of Hewlett Packard Enterprise branded servers, storage devices and networking options to assist you in bringing your new hardware into operation in a timely and professional manner.

#### Service and Support

#### https://www.hpe.com/h20195/V2/GetPDF.aspx/5981-9356EN.pdf

#### Factory Express for Servers and storage

HPE Factory Express offers configuration, customization, integration and deployment services for Hewlett Packard Enterprise servers and storage products. Customers can choose how their factory solutions are built, tested, integrated, shipped and deployed. For more information on Factory Express services for your specific server model please contact your sales representative or go to:

### https://www.hpe.com/us/en/services/factory-express.html .

#### **Data Privacy Services**

Protect your data through better media management. HPE Data privacy services help manage and protect sensitive data to reduce the risk of unauthorized access to private information and help meet compliance requirements. Our retention services allow you to keep drives and other devices upon failure, our removal services provide convenient data sanitization and our recovery services allow you to safely retire IT assets and capture any remaining value from the hardware.

https://www.hpe.com/us/en/services/consulting/security.html. Additional HPE Pointnext operational services can be found at: http://www.hpe.com/info/cpc

#### eSupport

#### Get connected to HPE to improve your support experience

Prevent problems with innovative, automated monitoring tools and proactive services. Combining Proactive Care Services with our remote support technology such as Insight Online provides you with expert advice and personalized, cloud-based automated IT support, helping to prevent unplanned down time and solve problems quickly. For more information, visit: https://www.hpe.com/us/en/services/proactive-carecentral-enable.html.

#### **HPE Support Center**

Personalized online support portal with access to information, tools and experts to support Hewlett Packard Enterprise business products. Submit support cases online, chat with HPE experts, access support resources or collaborate with peers. Learn more http://www.hpe.com/info/support

The HPE Support Center Mobile App\* allows you to resolve issues yourself or quickly connect to an agent for live support. Now, you can get access to personalized IT support anywhere, anytime.

HPE Insight Remote Support and HPE Support Center are available at no additional cost with a HPE warranty, HPE Pointnext operational or Hewlett Packard Enterprise contractual support agreement. **NOTE:** The Hewlett Packard Enterprise Support Center Mobile App is subject to local availability

#### Parts and Materials

Hewlett Packard Enterprise will provide HPE-supported replacement parts and materials necessary to maintain the covered hardware product in operating condition, including parts and materials for available and recommended engineering improvements.

Parts and components that have reached their maximum supported lifetime and/or the maximum usage limitations as set forth in the manufacturer's operating manual, product QuickSpecs, or the technical product data sheet will not be provided, repaired, or replaced as part of these services.

The defective media retention service feature option applies only to Disk or eligible SSD/Flash Drives replaced by HPE due to malfunction.

## **Configuration Information - Factory Integrated Models**

**NOTE:** This section lists some of the steps required to configure a Factory Integrated Model. To ensure only valid configurations are ordered. Hewlett Packard Enterprise recommends the use of an Hewlett Packard Enterprise approved configurator. Contact your local sales representative for information on CTO product offerings and requirements. **NOTE:** Hewlett Packard Enterprise does not allow factory integration of options into standard models listed above. Configure-to-order servers must start with a CTO Enclosure **NOTE:** FIO indicates that this option is a Factory Installable Option. Step 1: Choose Required Base Server Blade Configuration **HPE Models** HPE Integrity BL890c c7000 Server Blade AM380A NOTE: Choose the base models. NOTE: Adding Option code "#0D1" to the Server Blade P/N will integrate the configured blade into the enclosure (which must be on the same order) **NOTE:** When adding Option code "#0D1," must select whether server

blade should be installed in an odd slot of the c7000 enclosure (AM380A#001) or in an even slot (AM380A#002).

HPE Integrity BL890c c3000 Server Blade

**NOTE:** Choose the base models. **NOTE:** Adding Option code "#0D1" to the Server Blade P/N will integrate the configured blade into the enclosure (which must be on the same order) **NOTE:** When adding Option code "#0D1," must select whether server

blade should be installed in an odd slot of the c3000 enclosure (AM381A#001) or in an even slot (AM381A#002).

#### Base unit standard features:

Sixteen embedded 10 Gigabit Ethernet NIC ports plus (1) additional 10/100 NIC dedicated to Integrity iLO 3iLO 3 Management Four Integrated HPE Smart Array p410i SAS Controller for internal

HDDs

Eight small form factor (SFF) SAS hot plug hard drive bays HPE Integrity Integrated Lights-Out 3

#### Step 2: Choose Required Options (one of the following from each list unless otherwise noted):

HPE Processors	<b>NOTE:</b> Select minimum four (4) and maximum eight (8) processors. <b>Octo-Core Processors</b>			
	HPE BL8x0c i6 Itanium 9740 (2.13GHz/8-core/24MB/170W) Processor Kit	AM383B		
	HPE BL8x0c i6 Itanium 9760 (2.67GHz/8-core/32MB/170W) Processor Kit	AM382B		
	Quad-Core Processor			
	HPE BL8x0c i6 Itanium 9720 (1.73GHz/4-core/20MB/130W) Processor Kit	AM385B		
	HPE BL8x0c i6 Itanium 9750 (2.53GHz/4-core/32MB/170W) Processor Kit	AM384B		

AM381A

## Configuration Information - Factory Integrated Models

HPE Memory	<b>NOTE:</b> Select minimum four (4) and maximum forty eight (48) memory kits.		
	HPE BL8x0c 16GB (2x8GB) Single Rank PC3L-12800 (DDR3-1600) Registered CAS-11 Memory Kit	AM387B	
	HPE BL8x0c 32GB (2x16GB) Dual Rank PC3L-12800 (DDR3-1600) Registered CAS-11 Memory Kit	AM388A	
	NOTE: Memory kits consist of two individual DIMMs.		
	<b>NOTE:</b> DIMMs must be installed in quads. Therefore, memory kits must be ordered two (2) at a time, to reach quads (4 DIMMS) to be installed.		

#### Step 3: Choose Additional Options for Factory Integration

HPE Hard Drives	<b>NOTE:</b> Hard drives have either a one year or three year warranty; refer to the specific hard drive QuickSpecs for details.	
	SAS Hot Plug SFF (2.5-inch) Enterprise (ENT) Drives	
	HPE Integrity 300GB SAS 12G Enterprise 15K SFF (2.5in) ST 3yr Wty Digitally Signed Firmware HDD	B9F30B
	HPE Integrity 600GB SAS 12G Enterprise 15K SFF (2.5in) ST 3yr Wty Digitally Signed Firmware HDD	B9F32B
	HPE Integrity 900GB SAS 12G Enterprise 15K SFF (2.5in) ST 3yr Wty Digitally Signed Firmware HDD	Q2C47A
	HPE Integrity 300GB SAS 12G Enterprise 10K SFF (2.5in) ST 3yr Wty Digitally Signed Firmware HDD	B9F33B
	HPE Integrity 600GB SAS 12G Enterprise 10K SFF (2.5in) ST 3yr Wty Digitally Signed Firmware HDD	B9F34B
	HPE Integrity 1.2TB SAS 12G Enterprise 10K SFF (2.5in) ST 3yr Wty Digitally Signed Firmware HDD	B9F36B
	<b>NOTE:</b> Though the disks are 6Gb/12Gb, implementation of the embedded	
	HPE Smart Array SAS RAID controller limits performance of disks.	
	12G SAS Hot Plug Enterprise Performance Solid State Drives	
	HPE 400GB SAS 12G Write Intensive SFF (2.5in) ST 3yr Wty Digitally Signed Firmware SSD	P04558-B21
	HPE 800GB SAS 12G Write Intensive SFF (2.5in) ST 3yr Wty Digitally Signed Firmware SSD	P04562-B21
	<b>NOTE:</b> BL890c i6 supports HPE Virtual Connect Fibre Channel Interconnect Modules. See: <u>http://www.hpe.com/info/virtualconnect</u>	
	for complete details.	
HPE Security - TPM	I HPE Integrity BL8x0c i4 Trusted Platform Module	AM392A
	<b>NOTE:</b> The TPM must be installed by the factory.	

#### **Step 4: Choose Additional Options for Field Upgrades**

**NOTE:** For additional options, please refer to the "Core Options" and "Additional Options" section below. For additional options, including server blade enclosures interconnect, mezzanine options and power subsystem options; please see the Core Options and Additional sections below; or the following:

- HPE BladeSystem c-Class Enclosures QuickSpecs:
- HPE BladeSystem c3000 Enclosure QuickSpecs:

**Configuration Information - Factory Integrated Models** 

- https://h20195.www2.hpe.com/v2/GetDocument.aspx?docname=c04123379
   HPE BladeSystem c7000 Enclosure QuickSpecs: https://h20195.www2.hpe.com/v2/GetDocument.aspx?docname=c04229580
- HPE BladeSystem c-Class Interconnect and Mezzanine Components: https://www.hpe.com/us/en/product-catalog/servers/server-interconnects.hits-12.html https://www.hpe.com/us/en/product-catalog/servers/server-adapters.hits-12.html
- HPE Virtual Connect
   https://www.hpe.com/us/en/integrated-systems/virtual-connect.html
- HPE Server Interconnects
   <u>https://www.hpe.com/us/en/product-catalog/servers/server-interconnects.hits-12.html</u>

   HPE Server Adapters
- https://www.hpe.com/us/en/product-catalog/servers/server-adapters.hits-12.html

## Additional Options

HPE Integrity Upgrade Kits	HPE Integrity BL8x0c i4/i6 Upgrade Blade <b>NOTE:</b> At least one (1) processor must be purchased with each upgrade blade; other components may also be ordered. All processors in the upgraded server blade must be of the same type. HPE Integrity BL8x0c i6 Upgrade BL2 Blade Link <b>NOTE:</b> Required for BL870c i6 server blade used in odd slot of c7000 or	AM394A Q7Z99A
	c3000. HPE Integrity BL8x0c i6 Upgrade BL4 Blade Link NOTE: Required for BL890c i6 server blade used in c7000.	Q8A00A
HPE Ethernet Interconnects	HPE Virtual Connect FlexFabric 10Gb/24-port Module for c-Class BladeSystem <b>NOTE:</b> Please see the QuickSpecs for Technical Specifications and additional information: https://www.hpe.com/h20195/v2/GetHTML.aspx? docname=c04154400	571956-B21
HPE USB Options	HPE Integrity USB External DVD/RW Drive NOTE: The HPE Integrity USB External DVD-RW drive solution includes the External DVD drive (AT120B) with 9 inch USB cable, power adaptor, power cable and Y-connector and 6-foot USB extension cable. NOTE: The USB Y-connector goes between the extension cable (SH046AA) and the 9-inch USB cable fixed with DVD drive. NOTE: The Y-connector should NOT be placed between the server blade and the 6-foot Extension cable.	AT120B
HPE Pointnext operational services	Hewlett Packard Enterprise offers a range of support services and additional services. For a complete listing of services, see: HPE.com external site: <u>http://www.hpe.com/info/support</u> HPE Critical Service	
	HPE 1Y Critical SVC	HA112A1
	HPE 3Y Critical SVC	HA112A3
	Installation Services	
	HPE Installation SVC	HA113A1

## Memory

### DIMM installation guidelines:

- 1. All DIMMs must be DDR3 registered memory modules (R-DIMMs)
- 2. All four DIMM slots in a memory bank must be populated. For each CPU, the memory blanks are designated as follows: first bank consists of pairs A and B, second bank consists of pairs C and D and the third bank consists of pairs E and F.
- 3. Banks must be populated in sequential Alphabetic order, starting with bank A and B for CPU0, followed by banks A and B for CPU1, etc.
- 4. All four DIMMs in a memory bank must be identical. Install identical DIMMs in quads, starting with DIMM pairs A and B CPU0.
- 5. DIMMs must be installed in decreasing capacity with the largest DIMMs installed in the smallest numbered DIMM slot.

### HPE Integrity BL890c i6 Server Blade

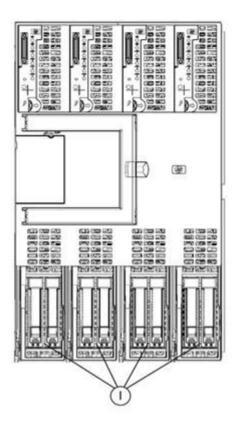
#### **Standard Memory**

32 GB - HPE BL8x0c 32GB (4 x 8GB DIMMs) Memory Bus Bandwidth: 6.4GT/s

### **Standard Memory Plus Optional Memory**

Up to 1.5 TB of DDR3 registered (R-DIMMs) memory is available.

Storage



1. 8 x SFF SAS Hot Plug Hard Drives

### Hard Drives

**NOTE:** Hard drives have either a one year or three year warranty; refer to the specific hard drive QuickSpecs for details.

#### SAS Hot Plug SFF (2.5-inch) Enterprise (ENT) Drives

	Quantity Supported	Position Supported	Controller
1.2TB 12G 10K SFF 600GB 12G 10K SFF 300GB 12G 10K SFF 300GB 12G 15K SFF 600GB 12G 15K SFF 900GB 12G 15K SFF	8	1-8	HPE Smart Array p410i Controller
12G SAS Hot Plug Enterprise Performance Solid State Drives			

Quantity	Position
Supported	Supported

Controller

## Storage

400GB/800GB 12G SAS SLC

1-8

8

HPE Smart Array p410i Controller

## Technical Specifications

#### **Power Specifications**

**NOTE:** The HPE Power Advisor is a tool provided by Hewlett Packard Enterprise to assist in the estimation of power consumption and proper selection of components including power supplies at a system, rack, and multi-rack level. A variety of additional features are also provided including a condensed bill of materials, a cost of owner ship calculator, and a power report. For additional information please visit: HPE Power Advisor: https://www.hpe.com/in/en/integrated-systems/rack-power-cooling.html

System Unit	Dimensions	Height	14.42 in (36.63 cm)
		Depth	19.10 in (48.51 cm)
		Width	8.29 in (20.82 cm)
	Shipping	Height	20.50 in (54.61 cm)
	Dimensions	Depth	26.00 in (66.04 cm)
		Width	15.94 in (40.49 cm)
	Weight	Maximum	106lbs. (48.08 kg)
	Temperature	Operating	10° to 35° C (50° to 95° F)
	Range*	Non-Operating	-40° to 60° C (-40° to 140° F)
		Storage	-20° to 60° C (-4° to 140° F)
		Maximum Wet Bulb Temperature	30° C (86° F)
	Relative	Operating	15% to 80%
	Humidity**	Shipping	10% to 90%
		Storage	10% to 90%
	*All temperature ratings shown are for sea level. An altitude derating of 1°C per 304.8 m (1.8°F per 1,000 ft) to 3048 m (10,000 ft) is applicable. No direct sunlight allowed. Upper operating limit is 3,048m (10,000 ft) or 70 Kpa/10.1 psia. Upper non-operating limit is 9,144 m (30,000 ft) or 30.3 KPa/4.4 psia. **Storage maximum humidity of 90% is based on a maximum temperature of 45°C (113°F). Altitude maximum for storage corresponds to a pressure minimum of 70 KPa.		

SAS RAID HPE p410e Controller	Disk Drive and Enclosure Interface	3Gb SAS (Serial Attached SCSI)
	SAS Connectors	8 internal (SFF8484) x4 wide port connector
	Cache Memory Speed	DDR2-800 memory provides up to 4.2 GB/s maximum bandwidth
	Server Interface	X1 5.0Gbps PCIe provides 1GB/s maximum bandwidth
	SAS Speed	Eight x 1 3G SAS provides 2400MB/s maximum bandwidth
	Cache Memory	Four (4) integrated SAS read only 512MB cache, one per HPE Smart Array p410i SAS controller
	Logical Drives Supported	Up to 32 logical volumes
	Maximum Logical Drive Capacity	Up to 64 logical
	Host Memory Addressing	64-bit, supporting greater than 4GB server memory space

## **Technical Specifications**

	RAID Support Upgradeable Firmware	RAID 0 (striping) and 1 (Mirroring), and RAID 0+1 (mirrored and striped) (not supported with BL8x0c i6 blades) Upgradeable Firmware with Recovery ROM features Online Drive Flash requires 256MB, 512MB, or 1GB cache module
Embedded Dual NC553i	Network Interface Compatibility	10000Base-Sx IEEE 802.3ib QoS 802.3x flow control, and 802.3ap 10GBase-KR
10Gb 2-port FlexFabric	Data Transfer Method	PCI Express, four lanes (x4)
NICs with Flex- 10 support	Network Transfer Rate (Theoretical Maximum Values)	1 Dual 10Gb ports offer up to 40Gb/s bidirectional theoretical throughput
Environment- friendly	End-of-life Management and	Hewlett Packard Enterprise offers end-of-life Hewlett Packard Enterprise product return, trade-in, and recycling programs in many

Products and Approach	Recycling	geographic areas. For trade-in information, please go to: <u>http://www.hpe.com/info/recycle</u> . To recycle your product, please go to: <u>http://www.hpe.com/info/recycle</u> or contact your nearest Hewlett Packard Enterprise sales office. Products returned to Hewlett Packard Enterprise will be recycled, recovered or disposed of in a responsible manner.
		The EU WEEE directive (2002/95/EC) requires manufacturers to provide treatment information for each product type for use by treatment facilities. This information (product disassembly instructions) is posted on the Hewlett Packard Enterprise web site at: <u>http://www.hpe.com/info/recycle</u> . These instructions may be used by recyclers and other WEEE treatment facilities as well as HPE OEM customers who integrate and re-sell Hewlett Packard Enterprise

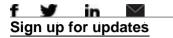
equipment.

Regulatory Compliance	Regulatory Model RSVLA-BC11 Number			
	Electromagnetic Interference	Complies with FCC Rules and Regulations, Part 15, as a Class A digital device. Manufacturer's Declaration to EN55022 Class A, VCCI Registered, Class A, KC (Korea Certification), BMSI Taiwan, CSA Certified, compliant with IEC 60950, UL 60950, EN 60950 and EN41003		
	Safety	UL Listed, CSA Certified, TUV GS Mark compliant with EN 60950 and EN 41003		
	More detailed regulatory documents and certifications	https://www.hpe.com/us/en/about/environment/msds-specs-more.html		

## Summary of Changes

Date	Version History	Action	Description of Change
02-Dec-2019	Version9	Changed	Overview and Configuration
		-	Information sections were updated.
03-Dec-2018	Version 8	Changed	Overview, Standard Features, and
		_	Ordering and Configuration sections
			were updated.
		Added	SKUs added in Ordering and
			Configuration section: P04558-B21,
			P04562-B21
01-Oct-2018	Version 7	Changed	Configuration Information - Factory
			Integrated Models, Additional
			Options and Memory were updated.
04-Sep-2018	Version 6	Changed	QuickSpecs Updated.
08-Jan-2018	Version 5	Changed	Configuration Information - Factory
		_	Integrated Models and Storage
			sections were updated.
		Added	SKUs added in Configuration
			Information - Factory Integrated
			Models section: B9F30B, B9F32B,
			Q2C47A, B9F33B, B9F34B,
			B9F36B.
		Removed	SKUs removed in Configuration
			Information - Factory Integrated
			Models section: 872842-B21,
			872848-B21, 872846-B21, 873008-
			B21, 873010-B21, 873012-B21
23-Oct-2017	Version 4	Changed	Care Pack naming and Service and
			Support- Parts and Materials
			updated.
25-Sep-2017	Version 3	Changed	Configuration Information - Factory
			Integrated Models, Core Options,
			and Memory sections were updated.
		Added	SKUs added in Configuration
			Information - Factory Integrated
			Models and Core Options sections:
			873349-B21, 873460-H21, Q7Z99A,
			Q8A00A.
		Removed	SKUs removed in Configuration
			Information - Factory Integrated
			Models and Core Options sections:
			802576-B21, 802580-B21, 802584-
			B21, AM395A, AM398A.
11-Jul-2017	Version 2	Changed	Standard Features, Configuration
			Information - Factory Integrated
			Models, Memory, and Storage
			sections were updated.
		Removed	SKUs were removed: 785079-B21,
			785075-B21, 785073-B21, 785099-
			B21, 785101-B21, 785103-B21,
			785071-B21, 512547-B21.
05-Jun-2017	Version 1	Created	New QuickSpecs.

Summary of Changes



© Copyright 2019 Hewlett Packard Enterprise Development LP. The information contained herein is subject to change without notice. The only warranties for Hewlett Packard Enterprise products and services are set forth in the express warranty statements accompanying such products and services. Nothing herein should be construed as constituting an additional warranty. Hewlett Packard Enterprise shall not be liable for technical or editorial errors or omissions contained herein.

Microsoft and Windows NT are US registered trademarks of Microsoft Corporation. Intel, the Intel logo, Xeon and Xeon Inside are trademarks of Intel Corporation in the U.S. and other countries.

For hard drives, 1GB = 1 billion bytes. Actual formatted capacity is less.

a00005205enw - 15892 - Worldwide - V9 - 02-December-2019

Hewlett Packard Enterprise